

# STATE PROGRAM

for Accelerated Industrial-Innovative Development of the Republic of Kazakhstan

**Embassy of the Republic of Kazakhstan** 

#### **INCREASE BY 2015:**

- **¬** GDP by **50%** of the 2008th GDP.
- Productivity in manufacturing industry by no less than 1.5 times.
- ¬ Share of the manufacturing industry in the structure of GDP to **12.5**%.
- ¬ Share of non-raw materials exports in the total volume of exports to **40%.**
- ¬ Share of innovative enterprises in the number of active enterprises to 10%.

#### **DECREASE BY 2015:**

■ Energy intensity of GDP by no less than **10%** of the 2008<sup>th</sup>.



#### **Traditional**

- Mining and Metallurgical Complex.
- **¬** Atomic industry.
- **¬** Chemical industry.
- **¬** Petrochemicals.

# Based on domestic demand

- Machinery.
- **¬** Construction industry.
- **¬** Pharmaceuticals.

## **Export-oriented**

- ¬ Agro-industrial complex.
- ☐ Light industry FES «Ontustik».
- **¬** Tourism FES «Burabai».

# Sectors of «the future economy»

- Information and Communication Technology.
- Biotechnology.
- ¬ Alternative Energy.

#### **BUSINESS ROAD MAP 2020: Development of small and medium enterprises**

- ☐ Interest rates subsidies on loans;
- Development of production (industrial) infrastructure.

#### **EXPORT 2020: Promotion of domestic companies on foreign markets**

- ☐ Grants for exporters;
- Trade finance and export insurance;
- → Export support services.

#### **PRODUCTIVITY 2020: Improving efficiency through cost reduction**

- Subsidized interest rates on leases and loans;
- Innovation grants;
- **¬** The introduction of new products for production.

#### **INVESTOR 2020: Foreign investment attraction**

- **¬** Exemption from customs duties;
- → State natural grants;
- **¬** Tax incentives in FEZ;
- **→** Measures from BUSINESS ROAD MAP 2020



# Mining policy principles:

**Resource support for SPAIID projects** 

Promotion of the use of technology for the production

**Transition to high value added production** 

Enhancement of contractual obligations monitoring

Total – 5004 deposits

Groundwater - 1285/1028
Hydrocarbon raw - 259
Solid Minerals - 839
Widespread minerals - 2624

**Entrepreneur** 

# By 2014, increase the share of local content to 60%

#### **Participation criterion**

¬Production in Kazakhstan.

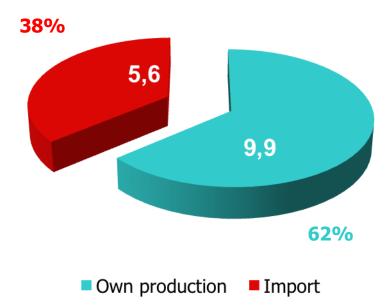
■Status of Kazakhstani producer (certificate CT-KZ).

#### **Competitive advantages**

- ¬Prioritized procurement.
- ☐ Use of "conditional discounts".
- Minimum long-term public order.

7





### **Niche projects:**

#### **Non-ferrous metallurgy**

- ¬ Alumina − 1500 thsd ton.
- ¬ Primary Aluminum − 250 thsd ton.
- ¬ Copper − 578 thsd ton.
- $\neg$  Zinc 36 thsd ton.

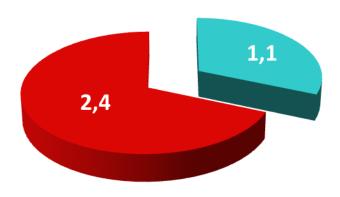
#### **Ferrous metallurgy**

- ¬ Steel − 6000 thsd ton.
- **¬** Ferrochrome and Ferrosilicochrome − 440 thsd ton.
- ¬ Granular iron − 500 thsd ton.
- Briquetted iron 2800 thsd ton.

#### **Waste dumps recycling**

- ☐ Industrial waste 20 bn ton.
- ¬ Non-ferrous metallurgy − 10.1 bn ton.
- **¬** Ferrous metallurgy − 8.7 bn ton.

#### Chemical industry market - \$ 3.5 bn



■ Own production ■ Import

## **Niche projects:**

#### **Basic inorganic chemistry**

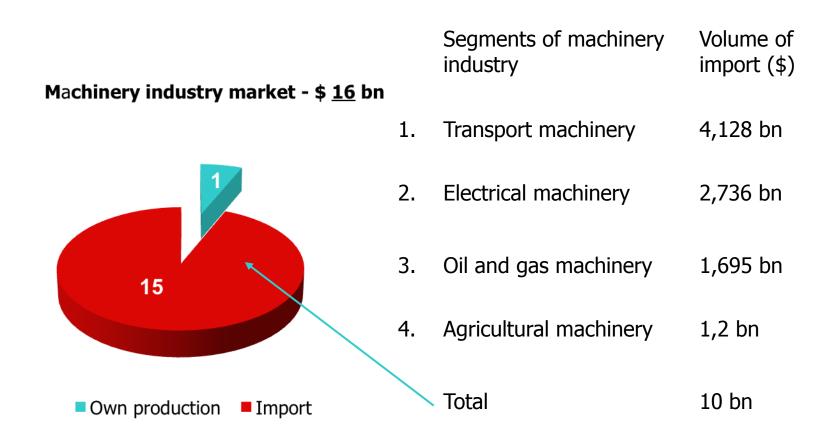
- ¬Potash 400 thsd ton.
- ¬Soda 350 thsd ton.
- ¬Sodium cyanide 100 thsd ton.

#### **Basic organic chemistry**

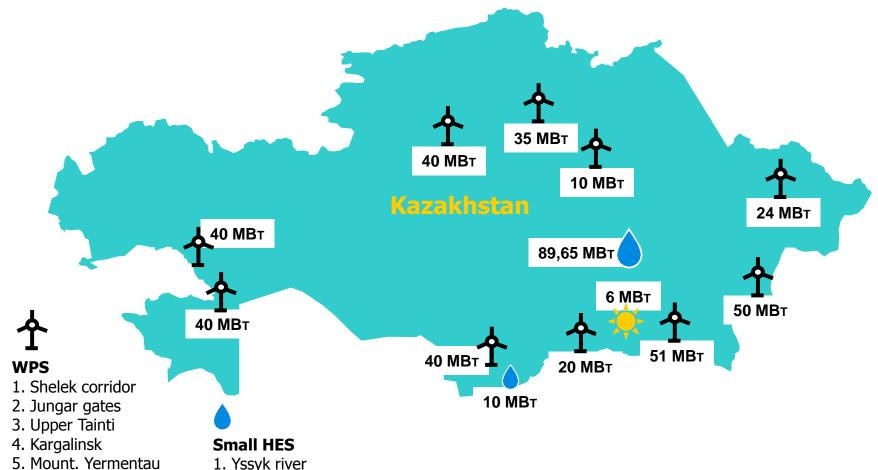
- ¬ Polyvinylchloride − 15 thsd ton.
- Polyethylene glycol 10 thsd ton.
- ¬ Organic acids 120 thsd ton.

#### **Specialty Chemicals Household chemicals**

- ¬ Retardants 250 thsd ton.
- ¬ Phenol antioxidants 45 thsd ton.
- ¬ Super plasticizers 50 thsd ton.
- → Agrochemicals 20 thsd ton.
- ¬ Oil additives 38 thsd ton.



Share of machinery industry in the structure of total imports of the country **41%** 



# 8. C. Shefchenko fort

9. Qorday

10. Zhysymndik

6. Mount. Arkalyk

7. Qarabotan area

- 1. Yssyk river
- 2. Baskan river
- 3. Koksy river
- 4. Shelek river
- 5. Lepsy river
- 6. Keles river



#### **SPS**

1. c. Almaty

#### Land

Priority in reservation and provision of land for the construction of renewable energy projects.

#### **Transfer of energy**

Support for connecting objects of RES to networks of power transmission organizations.

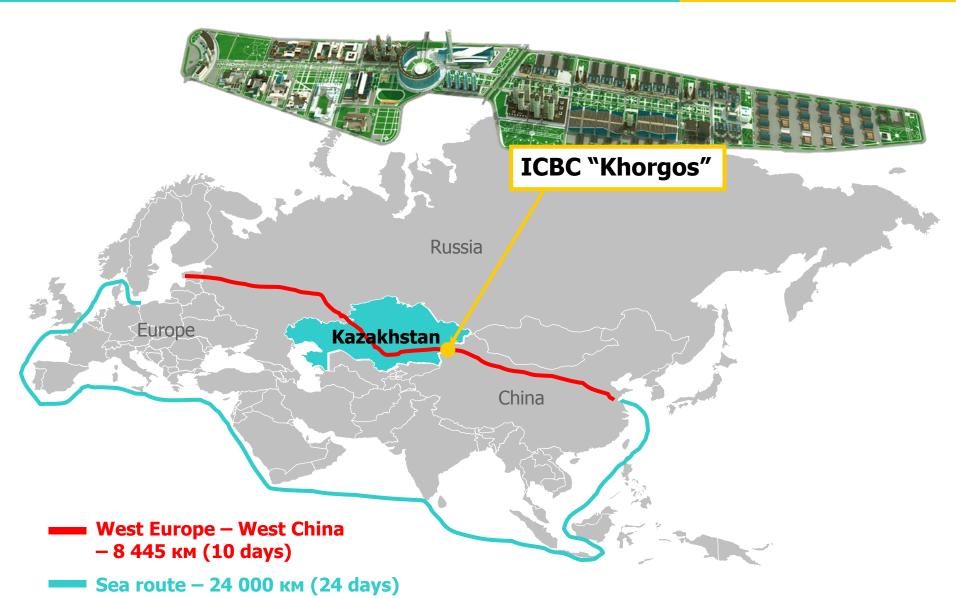
Energy transmission organizations liabilities to purchase electricity generated using renewable energy.

Exemption from payment for the transfer of renewable electricity through network of energy transmission organizations.

#### **Construction**

Investment incentives and preferences for the construction and operation of the renewable energy sources.





# **Advantages for potential investors:**



#### **Unified trading laws:**

- 1. Unified customs territory;
- 2. Unified trade policy;
- 3. Unified customs rules and code;
- 4. Free movement of goods in the customs area

- Kazakhstan for the implementation of investment projects.
- In Kazakhstan mo re liberal taxation, compared with Russia and Belarus to open and maintain business.



# **Welcome to Kazakhstan!**